

About Us



July 2004

Home

Survey of Senior Hearing Aid Users by Mayumi Taniguchi

As noted in the July/August 2004 issue of *Hearing Loss*, page 32, SHHH member Mayumi Taniguchi has completed of people 65 years and older who use hearing aids. Here are her findings.

In the United States more than 20 million people have some level of hearing loss. ¹ They are invisible handicapped citizen communication with families, friends, and co-workers is impaired and they often feel isolated. Some acquire hearing aids, improve their communication with others in the hearing society. However, hearing aids, though some are equipped with at expensive technology, do not work well for some people. This paper reports the results of a survey of hearing aid users 65 The survey was conducted between October 2002 and June 2003 in nine retirement communities and senior centers in Fair Virginia and one senior center in Montgomery County, Maryland. Data were also collected at two movie theaters attended in Fairfax County, VA; from the members of the Northern Virginia Chapter (NOVA ONE) of the Self Help for Hard of He People (SHHH); and from other individuals. The purpose of the survey was to find out how people cope with their hearing help of hearing aids and hearing aid dispensers; and to identify problems that hard of hearing people might have.

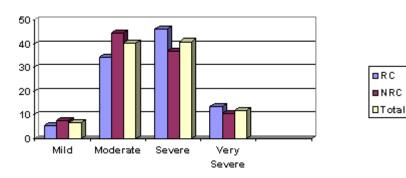
A total of 119 hearing aid users responded; both sexes approximately equally divided. Their average age was 80.7 years at them reported income of less than \$50,000. Of those respondents, 45 % lived in retirement communities (RC) and their av was 82.4 years. The rest of the respondents (55%) were not living in retirement community (NRC) at the time of the surve average age was 79.3. Those with the income of less than \$50,000 were much higher for RC than NRC (63% vs. 49%). The percent of RC residents reported income of less than \$15,000, in contrast to 6% of NRC.

The respondents were asked to fill out a two-page questionnaire which was divided into four sections. The first section wa fact finding, including the level of hearing loss, the number, type, and technology of hearing aids in use, the use of assistiv and the total number of years of hearing aid use. In the second section respondents were asked to rate their satisfaction wit aids in various environments. The third section dealt with experience with hearing aid dispensers (audiologists/hearing ins specialists), which included satisfaction rate, number of times the respondents had changed dispensers in the past, number after the purchase of new hearing aids, and group orientation. In the fourth section they were asked if their hearing had been by medical and weather conditions and also to comment on their feelings about their hearing loss and any other related iss

RESULTS

I. Fact findings

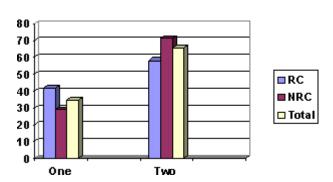
The level of hearing loss: Forty-one percent of all participants reported that they had severe hearing loss and 12% very se respondents who lived in retirement communities (RC) had more severe hearing loss than those who did not (NRC); 60% severe and very severe hearing losses combined versus 48% for NRC.



Graph 1 (%)

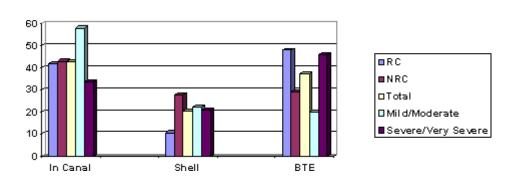
The number of hearing aids: Approximately two-third of the survey participants used two hearing aids. The number of two users was much higher for NRC than for RC (71% vs. 58%). There was no significant difference among the levels of hear

Graph 2 (%)



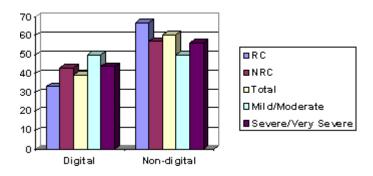
Type of hearing aids: Nearly half of RC wore "behind-the-ear" (BTE) in contrast to only 30% of NRC. Those with severe hearing loss used BTE more than other types, whereas those with mild/moderate hearing loss used more "in-the-canal" type aids.

Graph 3 (%)



Technology of hearing aids: Twenty-three percent of the surveyed population did not respond to a question as to types of t used in their hearing aids. Probably this was not an important issue for them or they did not know how to respond. Of thos 40% said that their hearing aids were digital. The ratio of digital hearing aid users was higher for NRC than for RC (43% v slightly higher among respondents with mild/moderate hearing loss than those with severe/very severe loss (50% vs. 44%) showed that high income people did not necessarily wear digital hearing aids. Forty percent of digital hearing aid users what to the income inquiry reported that their income was below \$50,000 and only 20% reported that their income was above \$ These figures, however, may not portray an accurate picture because of the lack of their knowledge of hearing aid technologies.

Graph 4 (%)



<u>Use of hearing aids</u>: Approximately two-thirds of those responding used hearing aids all the time and the rest as needed. P mild/moderate hearing loss used less than those with severe/very severe (53% vs. 77%). There was no significant different RC and NRC groups.

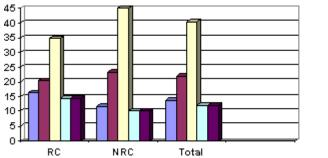
<u>Use of assistive devices</u>: Half of the surveyed population reported that they used one or more assistive device for radio/TV lecture, or other purposes. RC residents used devices slightly less of them than people in NRC.

<u>Number of years in use</u>: The average number of years of hearing aid use was 12.3 years. In spite of the fact that the hearin residents was more severe than NRC, the number of years of hearing aid use was 1.7 years less in RC than in NRC. Appro 60% of RC had less than 10 years of use in contrast to 43% of NRC.

II. Satisfaction levels of hearing aids

Overall satisfaction rate: On a scale of 1-5 with 1 for excellent and 5 for poor, 40% of the respondents rated 3. The mean 1 satisfaction was 2.9. The difference between RC residents and NRC was slight (mean: 3.0 vs. 2.9). There were also no significances in satisfaction among people with different levels of hearing loss nor different lengths of hearing aid use. How were differences in satisfaction rates given by users of two hearing aids against one hearing aid. Users of two hearing aids satisfied than one hearing aid users (mean: 2.8 vs. 3.1). Those with severe/very severe hearing loss using one hearing aid v satisfied (mean: 3.2) and those with mild/moderate loss using two aids were the most satisfied (mean: 2.65).

Graph 5 (%)





Satisfaction rate in quiet environment: In a quiet one-on-one environment the mean score of satisfaction over all responder and no difference was found between RC and NRC. Half of the total mild/moderate group rated 1 (excellent) in contrast to severe/very severe group. A noteworthy finding was that nearly 70% of the RC mild/moderate group reported "excellent" satisfaction rate of 1.7, while only 34% of the severe/very severe group rated "excellent" and its mean score was 2.0. As the people involved in a conversation increased, satisfaction rates decreased markedly. In a quiet environment with 2-5 people rated 3 (mean: 2.9), but with 6-10 people, one-third rated 5, poorest (mean: 3.4), and in a situation involving more than 10 57% of the respondents rated also the poorest (mean: 4.3). As to a situation with the use of microphones, one-third of thos mild/moderate hearing loss rated 2 whereas 40% of those with severe/very severe hearing loss rated 3 (mean: 2.7 vs. 3.2).

Table 1 (satisfaction rate - means)

One-on-one	2-5 people	6-10 people	<10 people
1.9	2.9	3.4	4.3

<u>Satisfaction rate in noisy environment</u>: In a noisy environment, the satisfaction rate decreased. The mean score showed 2.8 on-one situation and when more than one person is involved, the satisfaction rate dropped to 3.6. Even those with mild/mc their mean scored 2.7 in a one-on-one environment and 3.2 with more than one person in noisy environment.

<u>Satisfaction rate of telephone use</u>: The mean score of satisfaction rate for the use of telephone was 3.1. There was no signi difference between RC and NRC groups.

<u>Satisfaction rate of T-coil use:</u> Three-quarters of RC residents and two-thirds of NRC did not give rating for the use of T-c former group was less satisfied than the latter (mean: 3.6 vs. 3.2).

III. Experience with hearing aid dispensers

Overall satisfaction rate: Thirty-six percent of the respondents reported that their satisfaction rate for hearing aid dispensed, (excellent), followed by 28% for the rating of 3. The overall mean level of satisfaction was 2.3. As for RC more than on them rated excellent, while a quarter of them rated 4 and 5. The mean scores for RC and NRC were 2.5 and 2.2 respective with mild/moderated hearing loss had slightly higher satisfaction with hearing aid dispensers than the other (mean: 2.3 vs.

Graph 6 (%)

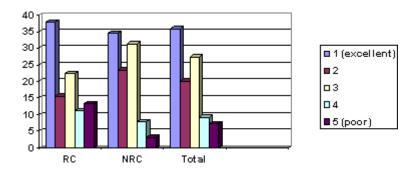


Table 2 (satisfaction rate - means)

Total	RC	NRC	Mild/	Severe/
			Moderate	VerySevere
2.3	2.5	2.2	2.3	2.4

<u>Change of hearing aid dispensers</u>: The average number of times the respondents changed hearing aid dispensers was 1.6; mild/moderate hearing loss and twice for severe/very severe.

No correlation was found between the number of years of hearing aid use and the number of times the respondents had characteristic dispensers in the past.

<u>Number of revisits</u>: The average number of times returned to hearing aid dispensers within six months after the purchase c aids was 2.4. There was no significant difference between RC and NRC. However, a distinctive difference was found betw hearing aid users and non-digital users. The former visited hearing aid dispensers 3.3 times versus 2 times for the latter.

<u>Group orientation</u>: Only 13% of the surveyed population responded that they received group orientation before and/or afte purchase of their hearing aids.

IV. Other

Effects of physical conditions/medicine or humidity: Twenty-two percent responded that physical conditions/medicine aff hearing and

16% said humidity did. Those with severe/very severe hearing loss were more affected by their physical conditions than tv less impaired persons.

Participants' comments on feelings about hearing loss and aids

The participants were asked to comment on their feelings about their hearing loss. Seventy-six or 64% of the surveyed por responded to this request, but their responses were how they felt not only about their hearing loss, but also about their hear Therefore, the results reported here include both aspects of their feelings. Ten percent of the respondents expressed positiv about their hearing aids. Thirty-eight percent of them were resigned to the reality of their hearing loss as the fact of life ass aging, 52% were negative. Particularly the RC residents were most negative.

The followings are some of their comments:

Positive

```
"Appreciate what aids have done."
  "I feel fortunate that I have hearing aids that help me very much."
  "Very satisfied."
Resigned
  "It comes with aging. It is not a disease. The doctor doesn't
   know. We don't know, so cannot be bitter about it."
  "Regret, but that appears to be part of age-related failings
   as the body ages."
  "Had accepted. Hope the other ear doesn't go."
 "It's a fact of life which I've learned to live with. In addition,
   there are times when it's a blessing to turn them off!"
Negative/very negative
  "I hate it!", "Very unhappy", "Despair", "Disgusted", "Lesser of many
   evils."
Participants' comments on problems associated with hearing aids
The survey participants were also asked to describe problems with their hearing aids. Nineteen RC residents and 16 others
responded. Slightly over one-third of RC and a quarter of NRC reported fitting problems. Some of their responses were:
 "They slide out of the canal and squeal."
 "When using the aids and using the phone, the beeping as I [am] trying
  to speak is a trick. No one can [come] close face to face: as
  hugging you. The BEEP can kill you!"
 "My ear canals change shape with eating & socializing causing feedback
  (squeaking) making it necessary to lower the output of hearing aids
```

In contrast to these responses that were all from RC residents, none of NRC responses were so expressive. They simply statisting" or "don't fit." Complaints about telephone use were also from RC, none from NRC. Cost of batteries and high cost aids were also their concerns. One RC resident reported that having no noise barriers in a dining room was a problem, and

"The method of producing the ear molds is not precise and wearers must

accept ear molds not perfectly matched to their ear canals."

below desired levels."

pointed out lack of orientation, support, and communication from hearing aid dispensers. Also there were requests for find listening devices and therapy for improving communication with hearing persons.

DISCUSSION

Are hearing aids enough to help hard of hearing people?

The survey results clearly indicate that hearing aids alone do not provide sufficient help to hearing impaired people. Overa satisfaction rate of their hearing aids showed 2.9 in the scale of 1 to 5 with 1 for excellent. In both quiet and noisy environ more people engaged in conversation, the more difficult their communication became. Contrary to Stika's report our surve show that the longer people wore hearing aids, the more satisfied they had become. Compared retirement community resi with others (NRC), RC was less satisfied with their hearing aids than NRC. In spite of the fact that RC had more severe he than NRC, fewer RC residents used two hearing aids. The number of years of hearing aid use was also less for RC. T-coil used by RC than NRC.

While taking a survey my use of a personal amplifier equipment (pocket-talker) drew an attention. Although half of the su population used at least one assistive device, their knowledge of the use of various devices now available in the market is Their availability should be provided more widely to hard of hearing people. The survey taken at the 1999 SHHH Internat Convention in New Orleans, Louisiana also revealed that consumers needed to be informed more about assistive listening T-coils.³ Those devices may be sufficient to enhance their quality of life. The cost of these devices is much less than that a hearing aids and some users of devices may find it more satisfying than the use of hearing aids. For those who are conside acquiring a device, but do not know what is the best for them, demonstration service of equipment is very helpful. Such been made by some local libraries and hearing health centers or resource centers. One good example is the Northern Virgi Center for Deaf and Hard of Hearing Persons. The Center, which is part of a network of loan sites of the Virginia Dept. for and Hard of Hearing, not only provides information about assistive listening devices but also lends some of equipment wit fee scale.⁵ To improve accessibility of hearing assistive technology, SHHH and Gallaudet University Rehabilitation Engi Research Center on Hearing Enhancement have been training SHHH members to help improve access to the technology.⁶ just recently announced the establishment of the National Information and Training Center for Hearing Assistive Technologies. HAT) to serve as "a key resource on assistive technology for consumers with hearing loss, professionals concerned about access, and others". 8 This is welcome news for heard of hearing people. It is certain that all these efforts will help these pe cope with their disability.

Satisfied with hearing health care?

A little over one-third of respondents reported that their satisfaction rate for hearing aid dispensers (HAD) was excellent, It satisfaction rate was 2.3. The average number of visits by the respondents to HAD was 2.4 times with the time limit of six after obtaining a hearing aid, while Carren J. Stika's study without time limit reported slightly more than 4 times. The pralso revealed that digital hearing aid users required more visits (3.3 times). This result is consistent with the known fact the programming options to work through as for digital hearing aids, more visits to HAD are required. Complaints of the cost aids and batteries came from both RC and NRC groups. RC residents were less satisfied with HAD than NRC and compla fitted hearing aids came strongly from RC. It appears that RC needs more attentive care from hearing aid dispensers.

The last, but not the least important finding, is a lack of sufficient information services to hearing aid purchasers. In our su 13% responded that they received a group hearing orientation. The SHHH recognized the importance of group hearing aid and issued the position paper in 1996. It is difficult for hearing impaired persons to accept the reality of their hearing loss hearing aid users may expect too much from their instruments. This should be clearly explained before purchase of hearing people do not necessarily retain all the information provided by HAD. Therefore, there is a more reason for the need of group orientation and more extensive follow-up procedures for review and reinforcement. They need all the help available to the hearing health care providers. Although the majority of hearing aid dispensers strive to provide the best service to their cli

information needs, the SHHH position paper points out that "there are inherent limitations in the effectiveness of the one-dispenser-client relationship" and emphasizes the benefits of group orientation. Stika's previously quoted paper gives a vinsight into the reality of this issue. Among various pieces of information given to hearing aid purchasers, her finding she emphasis was heavily placed on the information related to hearing aids themselves such as their care, batteries, and earmo and less emphasis on T-coil, directional microphones or other assistive technology, communication strategies, support gro participation in group orientation. As stated earlier, hearing impaired persons may need some assistive listening devices, a necessarily hearing aids. The reality of the hearing aid industry is that when a hearing impaired person visits a hearing aid the latter may recommends to the client a hearing aid not necessarily best for the client's need. Apparently it has been the the hearing industry to give dispensers some incentives to sell a specific aid. Mark Ross questions "How does a hearing air reconcile one's personal needs with a client's best interest?" 10

CONCLUSION

For anyone who was once a hearing person, but lost hearing during the course of one's life, hearing loss is a particularly devastating ex has an impact on every aspect of one's life ranging from personal relationship to cultural and occupational domains. As evident in some given in the survey, many hard of hearing seniors resign themselves to the reality of hearing loss or find it difficult to accept their hearir do not get sufficient satisfaction from hearing aids and seek other helps they need or wish to have. From this survey it has clear that we could help improve the quality of their remaining life in the following areas:

- 1. Dissemination of information and providing demonstration service of assistive listening devices/technology
- 2. Improvement in providing information about availability of group/follow-up orientation, support groups, classes or communication strategies, state and local support agencies, etc.
- 3. Providing more attentive hearing health care to retirement community residents
- 4. More availability of financial assistance towards purchase of hearing aids and assistive listening devices
- 5. Providing facilities friendly to hard of hearing people in the retirement community
- 6. Free or more liberal distribution of batteries
- 7. Training hearing aid dispensers to be more aware of the needs and welfare of senior hearing aid users.

Merely providing hearing tests and hearing aids is not enough to those who experience communication breakdown which one's quality of life and feelings of well-being, Heine and Browning emphasize the importance of rehabilitation program of multidisciplinary team work involving psychologists and social workers. Such a multi-disciplinary approach is much de particularly for senior hearing impaired citizens.

REFERENCES and NOTES

1. National Center for Health Statistics, data from the National Health Interview Survey, series 10, No. 188, Table 1, 1994 Holt, Judith, Sue Hotto, & Kevin Cole. Demographic aspects of

hearing impairment: questions and answers. 3rd ed. Center for

Assessment and Demographic Studies, Gallaudet University. 1994. [cited 2003 Sept 12]. http://gri.gallaudet.edu/Demogra

- 2. Stika, Carren J., Mark Ross & Carlos Cuevas. Hearing aid services and satisfaction: the consumer viewpoint. Hearing le May/June 2002, p. 25-31.
- 3. Wendt-Harris, Barbara, Peggy Pollack, & Annekia Lassere. What SHHH

members say about hearing aids and audiological services. Hearing

loss: July/Aug 2001, p.25-29.

4. Barlow, Debra. Demonstration key to unlocking ALD mystery. Apr. 96.

From Database: Health source-Consumer ed. [cited 2003 Sept 18]. http://web24.epnet.com/citation.asp?tb=/1&-ug=dbs+92...

- 5. TAP loan program. [cited 2003 Sept 18]. http://www.nvrc.org//VDDHH_assistance_program_an.htm
- 6. Mulvany, Dana. Hearing assistive technology training. Hearing loss:

Nov-Dec 2002, p. 29-30.

- 7. SHHH. Hearing assistive technology: annual HAT training. [cited 2003 Sept 18]. www.shhh.org/html/hearing_assistive
- 8. SHHH. SHHH establishes the National Information and Training Center... Hearing loss: Sept/Oct 2003, p.15.
- 9. SHHH. Position paper: group hearing aid orientation programs, 1996.

[cited Sept 23 2003] www.shhh.org

- 10. Ross, Mark. Concerning ethical practices of hearing aid dealers. Hearing loss: July/Aug 2003, p.23-27.
- 11.Heine, C. & C.J. Browning. Communication and psychosocial consequences of sensory loss in older adults: overview a rehabilitation directions. Disability and rehabilitation: v.24(15), 2002, p.763-773.

ACKNOWLEDGEMENT

My special appreciation goes to survey respondents and officials at the retirement communities, senior centers, and movie listed below; and to NOVA ONE members, and other individuals who participated in the survey. I am deeply indebted to who accompanied me to all locations where the surveys were taken and helped in tabulating statistical data. Her encourage the initial support from her personal contacts, Leon Smith and Cheryl Rice were invaluable. My gratitude is also extended Moore, Dick Pelkay, Rick Read, and Jean Vogel who lent a helping hand in collecting questionnaires. Comments and suggested by Joan Mavity to the final draft were extremely helpful. I am most grateful to Sandy Morgan who reviewed the papits publication possible.

List of the places where the surveys were taken:

Fairfax County, Virginia

Forest Glen at Sully Station, Centreville (Patrick Leonard, Community Director)

Greenspring Village, Springfield (Karla W. Hibbs, Community Resource Manager)

Heatherwood Retirement, Burke (Dolores Orlando, Director)

Hunter Woods Fellowship House, Reston (Kate Aubert, Social Worker)

Lewinsville Senior Center, McLean (Ruth Tait, Director)

Little River Glen, Fairfax (Ruth Junkin, Director)

Morris Glen Apartments, Alexandria (Leslie Hill, Resident Manager)

Mount Vernon House, Alexandria (Kathy Cole, Service Coordinator)

Reston Town Center Multiplex Cinemas (Theresa Stewart, Manager)

Senior Health and Services Fair, coordinated by Kathleen Kelly,

Service Coordinator (Lockwood House/Elmwood House, Arlington) and

held at Evergreen House, Annandale (Phillys Byrne, Project Manager), June 11, 2003.

Springfield Mall Cinema 10 (Leticia Click, Assistant Manger of Marketing, Springfield Mall) Montgomery County, Mary

Holiday Park Senior Center, Wheaton,

PERSONAL NOTE

After 18 years with the life of wearing hearing aids, I finally have come to terms with my hearing loss. It has been a long j now accept my own and others' cracked voice, unfamiliar bird chirping, and the meaningless cacophony of melody. Once beautiful melody came to my ears from nowhere. How long ago was it when I heard music in perfect harmony? I was over joy. Tears were running down my cheeks thinking that my daily prayer was finally answered, but realizing that it was just heart sank into deep sadness. Yes, acceptance of the reality did not come easily to me. I treasure the beautiful experience i I am at peace now with my hearing loss and am truly thankful for the residual hearing I still have. At most I am grateful to friends, and hearing aid dispensers who have been patient with my disability and have given me any assistance I have need and function in this hearing society. I recently began to go to concerts again. All once familiar music scores are entirely ne I enjoy the rhythm and vibrations that come to my ears and touch my heart. It is an entirely new world that I had never known The world is still beautiful and bright.

Mayumi Taniguchi has had moderate to severe hearing loss for the past eighteen years. She lives in McLean, Virginia, and member of SHHH NOVA ONE (VA) Chapter. She holds a master's degree in library science from the University of Mich the time of her retirement she was a supervisory librarian in the Office of Collection Services, Library of Congress. She m contacted at: cypressha@aol.com.

Last Update: 07/13/04